

### **Table of Contents**

Watertables	ge 2
Rowlocks	ge 6
Copings	ge 9
TreadsPag	ge 10
Miscellaneous	ge 12
Custom ArchesPag	ge 13
Ordering Information	ge 15



#### HENRY BRICK COMPANY, INC.

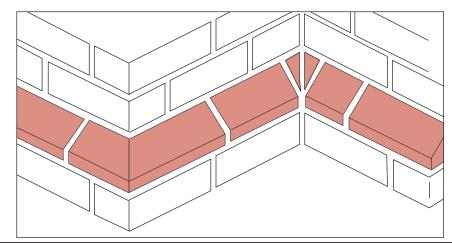
MANUFACTURERS OF QUALITY FACE BRICK

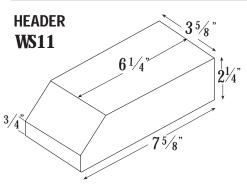
www.henrybrick.com

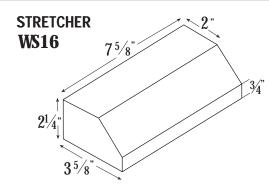
Post Office Box 850 • Selma, Alabama 36702-0850 3409 Water Avenue • Selma, Alabama 36703

Telephone 1-334-875-2600 • Toll Free 1-800-548-7576 • Fax 1-334-875-7842

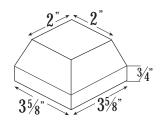
## **Splay**



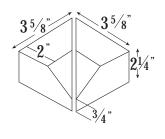




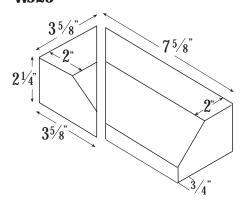
OUTSIDE CORNER WS22



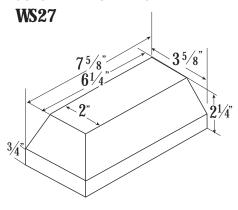
INSIDE CORNER WS23



# INSIDE RETURN RIGHT WS25

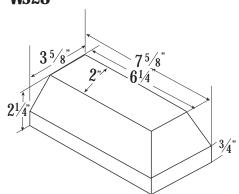


## OUTSIDE RETURN RIGHT

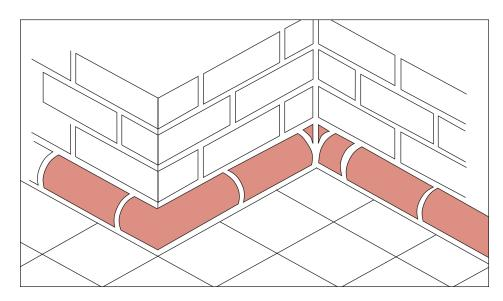


# OUTSIDE RETURN LEFT WS28

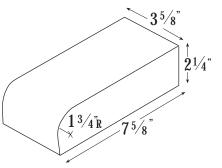
3/4"

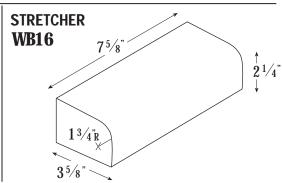


**Bullnose** 

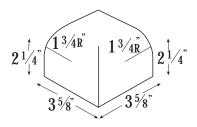


# **HEADER WB11**

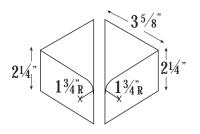




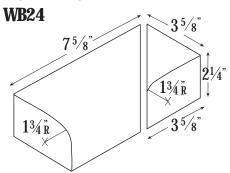
#### **OUTSIDE CORNER WB22**



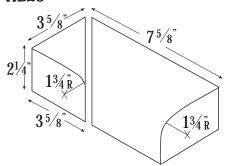
#### **INSIDE CORNER WB23**



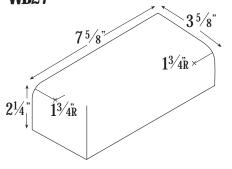
### **INSIDE RETURN LEFT WB24**



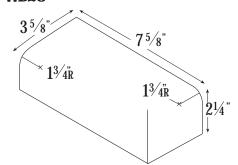
#### **INSIDE RETURN RIGHT WB25**



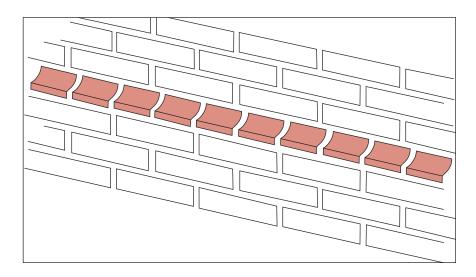
#### **OUTSIDE RETURN RIGHT WB27**

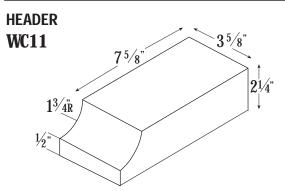


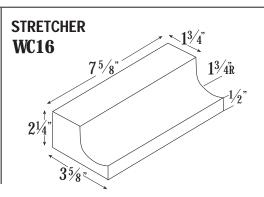
#### **OUTSIDE RETURN LEFT WB28**



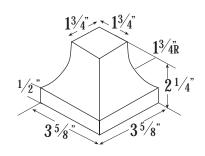
### **Cove**



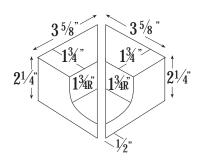




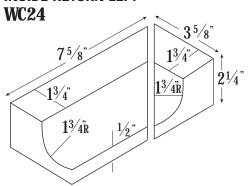
**OUTSIDE CORNER WC22** 



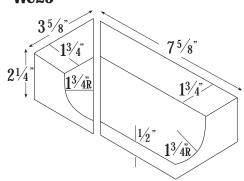
**INSIDE CORNER** WC23



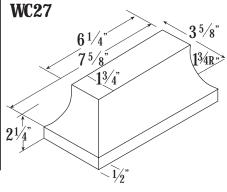
**INSIDE RETURN LEFT** 



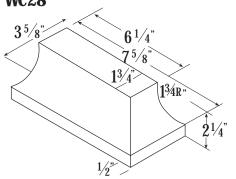
#### **INSIDE RETURN RIGHT WC25**



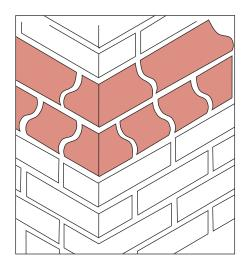
### **OUTSIDE RETURN RIGHT**



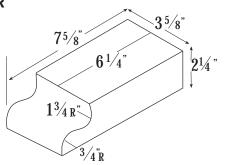
#### **OUTSIDE RETURN LEFT WC28**

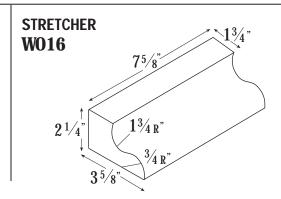


Ogee

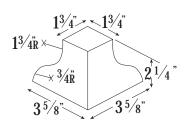




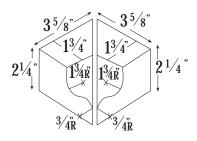


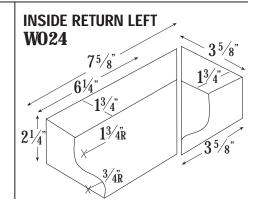


# OUTSIDE CORNER W022

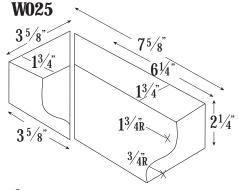


# INSIDE CORNER WO23

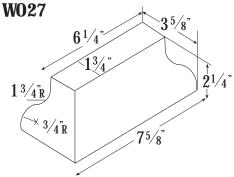




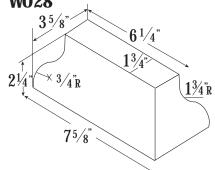
### INSIDE RETURN RIGHT



## OUTSIDE RETURN RIGHT

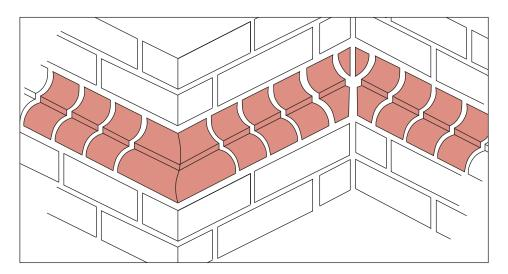


# OUTSIDE RETURN LEFT WO28

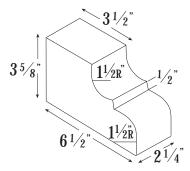


## ROWLOCK

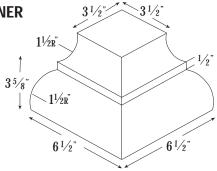
# Ogee



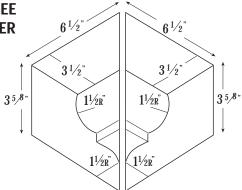
ROWLOCK OGEE RO11



ROWLOCK OGEE OUTSIDE CORNER RO32

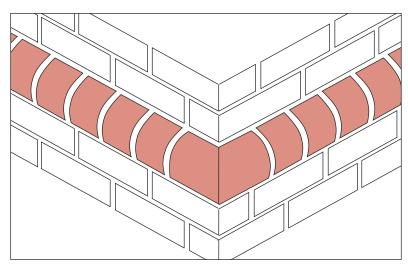


ROWLOCK OGEE INSIDE CORNER RO33

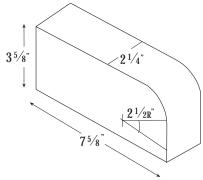


## **ROWLOCK**

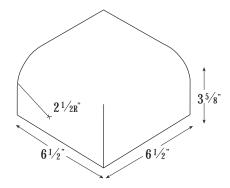
### Bullnose



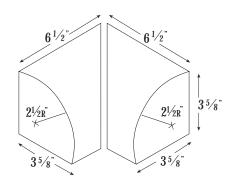
ROWLOCK BULLNOSE **RB21** 



ROWLOCK BULLNOSE OUTSIDE CORNER **RB32** 

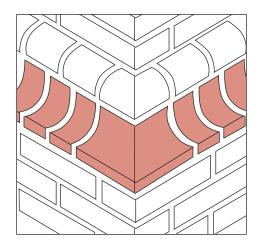


ROWLOCK BULLNOSE INSIDE CORNER RB33

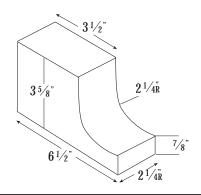


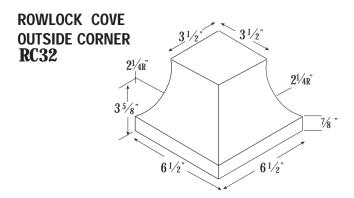
## ROWLOCK

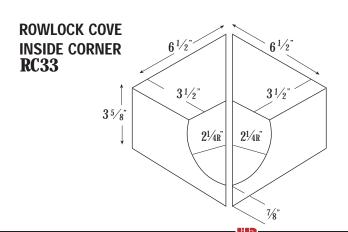
### Cove



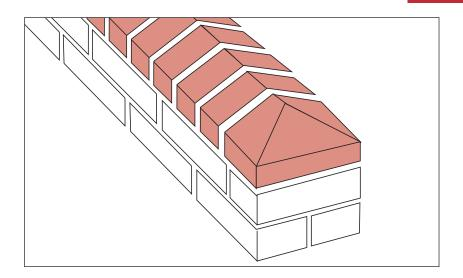
## ROWLOCK COVE RC11

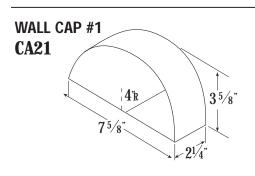


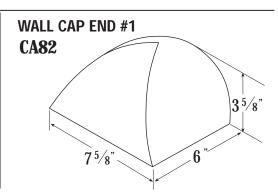


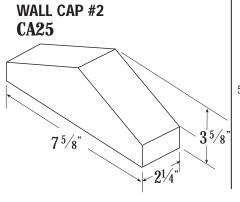


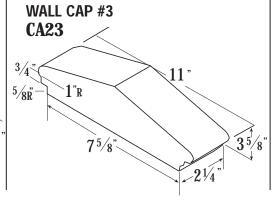
## **COPINGS**

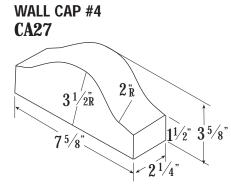


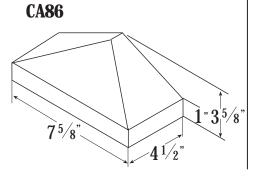




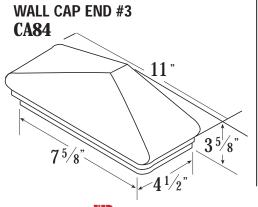


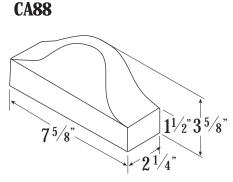






WALL CAP END #2

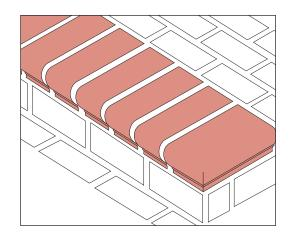




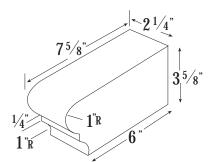
**WALL CAP END #4** 

## **TREAD**

### Rowlock

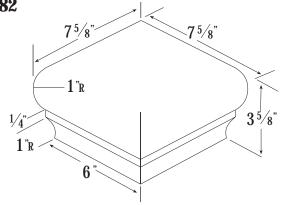


**ROWLOCK TREAD TR41** 



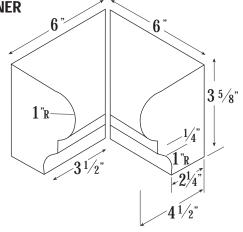
#### **ROWLOCK TREAD OUTSIDE CORNER**

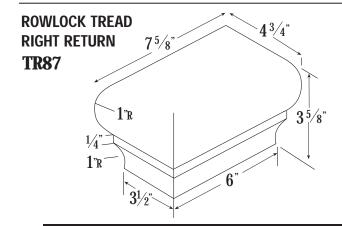
**TR82** 

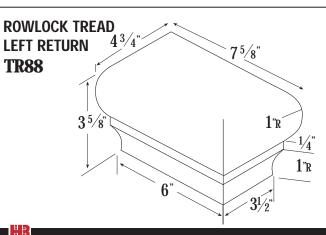


#### **ROWLOCK TREAD INSIDE CORNER**

**TR83** 

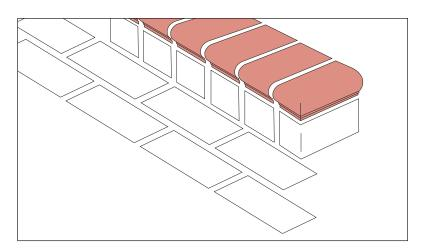




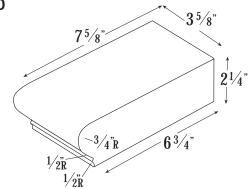


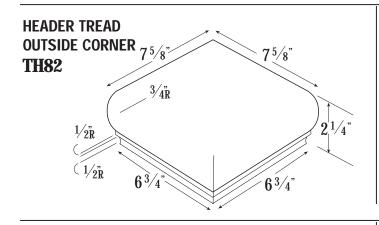
## **TREAD**

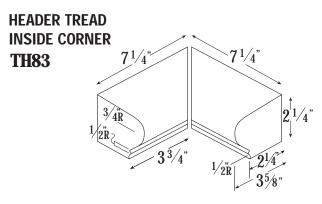
### Header



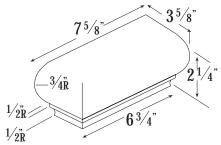
HEADER TREAD
TH41



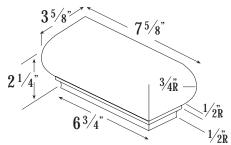




HEADER TREAD RIGHT RETURN TH87

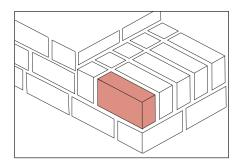


HEADER TREAD LEFT RETURN TH88

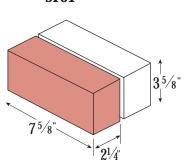


## **MISCELLANEOUS**

### **Bed Coated Solids**

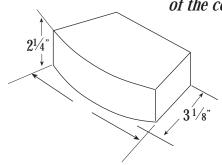


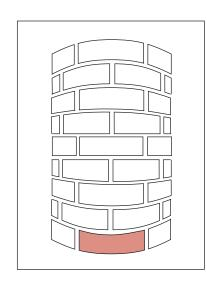
## BED COATED SOLID SF01



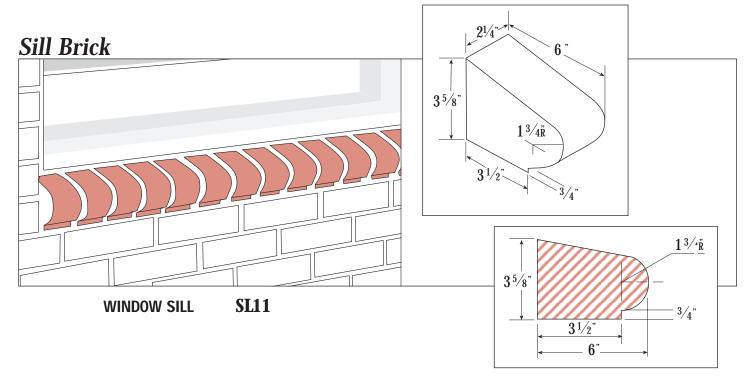
### **Radial Brick**

Dimensions may vary based on the diameter of the column.

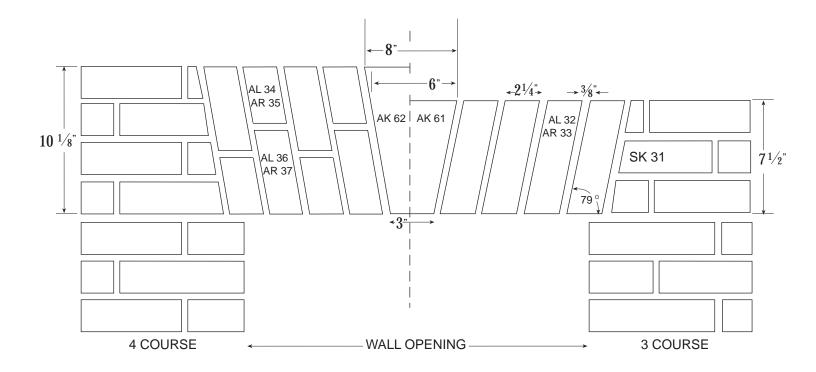




RADIAL BRICK RR 31-18" Column RR 32-24" Column



## **KEYED JACK ARCH**



ARCH	WALL OPENING	PIECES REQUIRED
11 piece	27 1/4 to 32 1/2	(1) #AK61, (5) #AL32, (5) #AR33
13 piece	32 1/2 to 38 1/4	(1) #AK61, (6) #AL32, (6) #AR33
15 piece	38 1/4 to 44	(1) #AK61, (7) #AL32, (7) #AR33
17 piece	44 to 49 3/4	(1) #AK61, (8) #AL32, (8) #AR33
19 piece	49 3/4 to 55 1/2	(1) #AK61, (9) #AL32, (9) #AR33
21 piece	55 1/2 to 61 1/4	(1) #AK61, (10) #AL32, (10) #AR33
23 piece	61 1/4 to 67	(1) #AK61, (11) #AL32, (11) #AR33
25 piece	67 to 73 1/4	(1) #AK61, (12) #AL32, (12) #AR33

The above quantities for standard 3 course arch. Skews cut on 79°, 6 required furnished 7 5/8" OA, cut length to suit bond at job site.

Page 2


### **CUSTOM ARCHES**

Any change from style or standard details on all arches shown that are to comply with your design will place the units in a special category and will require detailed drawings to the manufacturer before a quotation can be given.

The typical standard one-, two-, three-brick arches are calculated with a normal 79-degree skew angle. Radial arches are given in inches of radius. All arches are individually boxed and tagged for location. When ordering arches as shown here, the following information must be submitted for quotation:

- 1. Dimension of full masonry opening.
- 2. Skew angle (79 degree will be furnished unless specified otherwise).
- 3. Mortar joint size.

- 4. Number of courses covered by arch.
- 5. Type and size of bricks used.
- 6. Style of arch.
- 7. Radius, if applicable





#### HENRY BRICK COMPANY, INC.

MANUFACTURERS OF QUALITY FACE BRICK

www.henrybrick.com

# **Ordering Special Shapes**

Because of the unique nature of special shapes, great care should be taken when ordering. The following steps are very important:

- 1. Provide accurate drawings.
- 2. Check for all dimensions.
- 3. Determine and indicate all surfaces to be finished.
- 4. Make sure the quantity is correct.
- 5. Indicate the date and delivery.
- 6. Provide the name of the architect and general contractor.

### 

#### NOTE:

- All dimensional tolerances will meet ASTM C-216,
   Type FBS. Angular tolerances will be +4 degrees.
- Orders for special shapes may not be cancelled in whole or in part when shapes are in the process of being manufactured or after they have been completed.
- Small quantities of certain shapes will include a set-up charge in addition to the unit price.
- "Add-on" orders of special shapes which are placed after original quantities have been manufactured are

- subject to a set-up charge. Color match on certain shades cannot be guaranteed when shapes are ordered after the face brick have been manufactured.
- Delivery schedules for shapes cannot be resolved until after the order is entered and manufacturing schedules are determined.
- Color and texture of certain shapes may vary slightly from that of the face brick.



www.henrybrick.com

## **Special Shapes Order Form**

Customer Name:			Style:	
Job Name:  Address:			Order Date:  Order Taken From:	
Order Taken By:			Date Loaded on Car:	
Date:			Production Date:	
			Project Packaging Date:	

